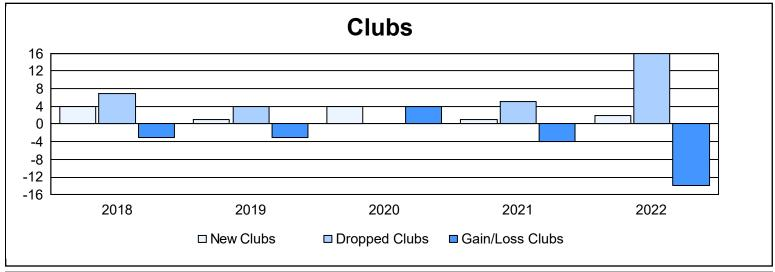
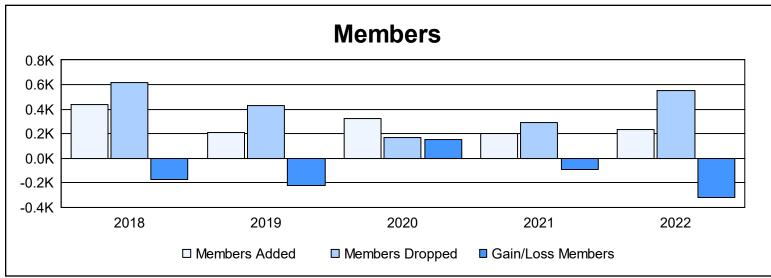
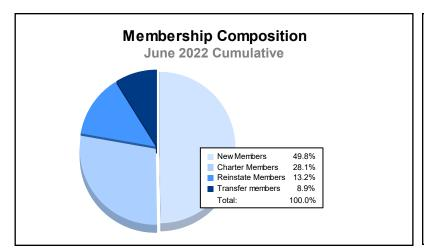
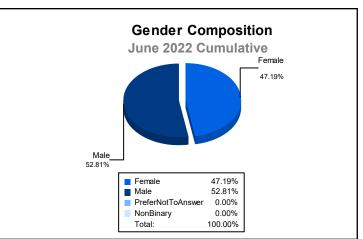
District B 4 As of June 2022 Cumulative

Year	New Clubs	Dropped Clubs	Gain/ Loss Clubs	New Members	Charter Members	Reinstate Members	Transfer Members	Total Member Added	Total Members Dropped	Gain/ Loss Members
2017-2018	4	7	-3	294	113	24	8	439	613	-174
2018-2019	1	4	-3	161	40	0	8	209	432	-223
2019-2020	4	0	4	215	85	14	9	323	172	151
2020-2021	1	5	-4	123	52	9	16	200	293	-93
2021-2022	2	16	-14	117	66	31	21	235	551	-316
Average	2	6	-4	182	71	16	12	281	412	-131









MBR0065 Page 2 of 2 9/12/2022 2:34:24PM